



The KSE is a multi-key controlled electrical switch designed for machine control circuits. This type of isolator should be used for short term, off load isolation. The unit is supplied for mounting into an existing panel or for surface mounting within its own IP65 rated lockable steel enclosure. It is available in FS or Q type lock portions. The KSE is manufactured from either brass or stainless steel.

OPERATION

Castell dual key access interlocks are used in various applications to control full body access to hazardous areas.

KSE multi key powersafe electrical switch, double key condition

Power is on, all keys are trapped



While the power is on, all keys are trapped.

Turn and release all keys to switch power off



By turning the keys, the contact condition changes switching the power off. The keys can now be released and taken by the personnel to unlock the doors in the machine area. Power is off, all keys are sequentially released



The power is off until all keys are replaced in the powersafe electrical switch.

Exchange key condition available on application.



USAGE

The KSE powersafe electrical switch is designed to be part of a safety system and is used to isolate the power.



The KSE powersafe electrical switch is not designed for security purposes.

No hazardous substances were used in the manufacture of this product.

INSTALLATION

Back of panel units should be mounted to a flat surface. Panel and surface mount using suitable fasteners (please refer to drawing on page 4 for more details). The lock face should be sealed to the panel for ingress protection.

Cables should be connected to the switch in accordance with the applicable wiring diagrams. Ensure that the unit is bonded for earth continuity (please refer to drawing on page 4 for installation details).



IMPORTANT: The interlock should be mounted using anti-tamper fasteners to prevent unauthorised removal.



The KSE range of switches must be installed by a competent and qualified person who has read and understood these instructions. Please retain this document in your technical file.



The manufacturer should be consulted when use in a corrosive environment is planned.

MAINTENANCE

Periodic visual checks should be carried out by the site manager / safety officer.

Do not lubricate lock barrel with oil or grease, use CK dry powder graphite if necessary.



In case of defects being detected please contact your nearest Castell Support Department for further actions. Please see Contact section for contact details.



The interlock must be inspected every 6 months. Safety checks should include ensuring the keys and switches operate in the correct saferty operating conditions (see page 1).



TECHNICAL DATA

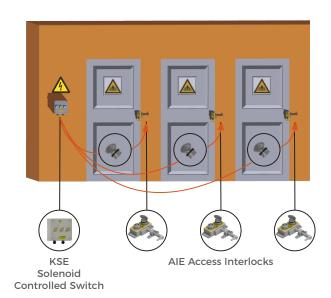
Temperature rating	perature rating -25°C ice free to 55°C	
Type of mounting	f mounting 1/4" or M6	
	KS20: Front of board mount = 0.8 kg / back of board mount = 0.6 kg	
Weight	KS32: Front of board mount = 0.8 kg / back of board mount = 1 kg	
	KS63: 1.5 kg	
Material	Brass/Stainless steel	
Control isolation	20A, 32A, and 63A options available	
Switch approvals	pprovals CCC, UL, CSACCC, UL, CSA	
MTTF Certification	Certification Available on request	
B10d	2,500,000	
Shock & vibration	& vibration EN 60068	
Switch standards	tandards IEC 60947	
Switch protection	otection IP 65, for enclosed unit only	
Switch rating	rating 690 V, 20 amps (standard for KSE20)	
PL rating	PLe	

APPLICATION

The KSE Powersafe safety component is used as part of an integrated safety system.

A typical application of KSE powersafe electrical switch is machine guarding. It is usually used in combination with an access interlock such as the AI for part body access or an AIE access interlock with an exchange key for full body access control.

A typical system will isolate machinery and control access to hazardous areas. Turning the primary key in the KSE unit changes the condition of the electrical supply to the machine to a safe condition and enables the release of the keys. These keys are then used to unlock the AIE double key access interlocks. The guards can only be opened when the electrical supply has been switched into a safe condition and only once all the keys have been returned to the KSE interlock can the machine be restarted.



EC-DECLARATION

We, the manufacturers, declare that the components detailed herein and placed on the market comply with all the essential health and safety requirements applying to them.

ISO 13849-1:2015 Safety of Machinery

2006/42/EC Machinery Directive

Empowered signatory:

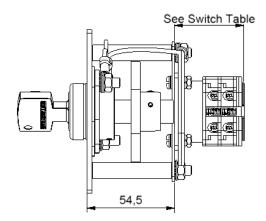
Kirstie Van Oerle Business Unit Director

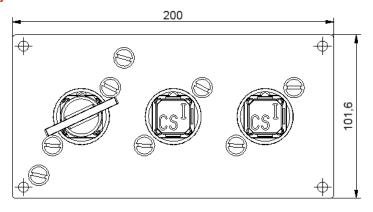


DRAWING Dimensions: in mm

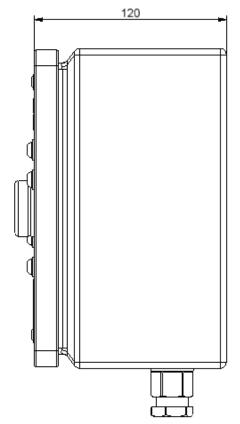
Note: For safe mounting, use security screws

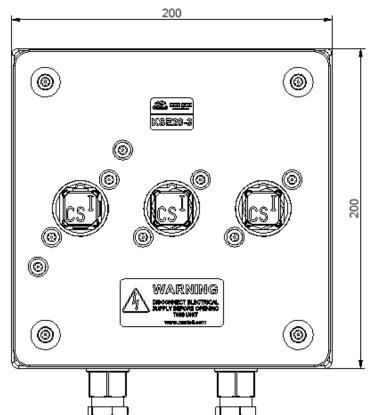
KSE, panel mount (3 lock portions)





KSE, surface mount (3 lock portions)





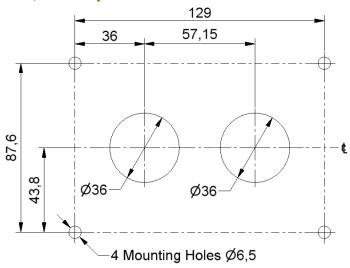




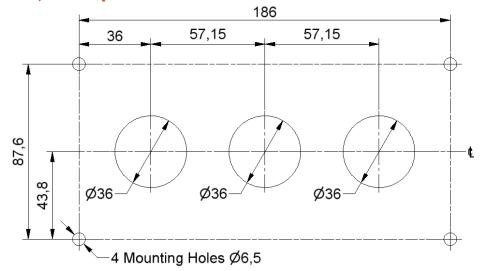
DRAWING Dimensions: in mm

Note: For safe mounting, use security screws

KSE, 2 lock portions



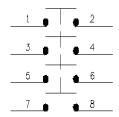
KSE, 3 lock portions



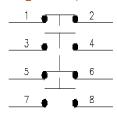


WIRING DIAGRAM

Key Free, Switch off

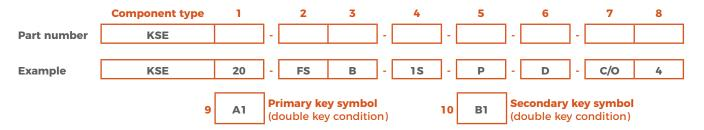


Key Free, 2 NO/2NC





ORDER INFORMATION



1	Isolation	20 amps (standard)
2	Lock portion type	FS ⁽¹⁾ /Q ⁽¹⁾
3	Material	B = Brass / S = Stainless steel
4	Secondary lock portion(s) Secondary lock portions are provided for personnel keys, primary lock portion for the isolation key	1S / 2S / 3S / 4S / 5S or 6S = 1 / 2 / 3 / 4 / 5 or 6 secondary lock portions respectively
5	Mounting	P = Panel mount (back of board) / F = Front of board mount, with enclosure
6	Key condition	E = Exchange key condition / D = Double key condition (simulataneous removal of all keys)
7	Contacts arrangement in normal position	C/O = no/nc arrangement (contacts closed/opened)/ CC = nc arrangement (all contacts closed)
8	Number of contacts	4 / 6 (standard)
9	Lock portion symbol: Primary key (for double key condition)	FS ⁽¹⁾ up to 3 characters / Q ⁽¹⁾ up to 6 characters
10	Lock portion symbol: Secondary key (for double key condition)	FS ⁽¹⁾ up to 3 characters / Q ⁽¹⁾ up to 6 characters



Special construction available upon enquiry

CONTACT INFORMATION

Castell Safety

The Castell Building 217 Kingsbury Road London, NW9 9PQ UK

t: +44 (0)20 8200 1200 f: +44 (0)20 8205 0055 e: sales@castell.com

Castell Safety

Tower 185 60185 Frankfurt am Main Germany

t: +49 (0)69 50 50 47 310 f: +49 (0)69 50 50 47 450 e: vertrieb@castell.com

Kirk Key Interlock

9048 Meridian Circle NW North Canton, OH 47720 USA

t: +1 800 438 2442 f: +1 330 497 4400 e: sales@kirkkey.com

SPS China

2F, Building 63 No 421 Hongcao Road, Xuhui District Shangai PRC, 200233 China

t: +86 (0)21 6040 7398 f: +86 (0)21 5453 0630 e: chinasales@castell.com