



The AIE-HD is a Heavy Duty (HD) robust dual key access interlock that is suitable for use on hinged and sliding doors. The interlock has an open cavity design and is manufactured in stainless steel. The AIE-HD is available in two options: exchange key and double key.

OPERATION

Castell dual key access interlocks are used in various applications to control full body access to hazardous areas.

AIE-HD dual key access interlock, exchange key condition (bolt trapped - personnel key trapped/isolation key free)

1 Side bolt is trapped and the personnel key is trapped, isolation key is free.



While the door is closed, the isolation key is free, the personnel key trapped in the AIE-HD, and the bolt of the AIE-HD is trapped in the mechanism.

2 Insert and turn isolation key, then turn and release the personnel key. The side bolt may now be released.



By inserting and turning the isolation key in the AIE, the personnel key can be turned and released. This traps the isolation key, which enables the release of the side bolt. The personnel key should be returned by the operator while in the hazardous area.

Isolation key is trapped, the side bolt and personnel key are free.



The isolation key stays trapped while the bolt is released and the door is open.

AIE-HD dual key access interlock, double key condition (bolt trapped - both keys are free)

Bolt is trapped, while both keys are



While both keys are free, the bolt of the AIE-HD is trapped in the mechanism. The door is locked.

2 Insert and turn the keys, then turn and release bolt.



By inserting and turning the keys in the AIE-HD, the bolt is released by turning, and the door can be opened. Keys are trapped, bolt is unlocked.



Both keys stay trapped while the bolt is released and the door is opened.



USAGE

The AIE-HD access interlock should be used to allow safe access to potential hazardous and dangerous areas. The AIE-HD access interlock should be used on full body access doors where the use of personnel safety keys is essential (to prevent accidental lock in).



The AIE-HD access interlock is not designed for security purposes, such as access to a building.

No hazardous substances were used in the manufacture of this product. The product can be disposed of in standard waste.

INSTALLATION

The housing of the AIE-HD access interlock should normally be mounted on the static frame of the guard and the bolt to the hinged door using suitable fasteners. Fixed bolt bracket is highly tolerant to misaligned guards and should be fitted with suitable fasteners. Please refer to the drawing on page 4 for mounting details for the housing and bolt. The AIE-HD interlocks are available in Hand 1 and Hand 2 version suitable for left or right hinged doors, respectively. Anti vibration pads should be used on machines that generate a high level of vibration.



IMPORTANT: The AIE-HD access interlock should be mounted on the guard using anti-tamper fasteners to prevent unauthorised removal.



The AIE-HD access interlock must be installed by a competent and qualified person who has read and understood these instructions. Please retain this document in your technical file.



Force required to shear lock bolt is 24 KN for both stainless steel and brass interlocks.



You must use M6 anti-tamper stainless steel screws secured using threadlock set to a torque of 5 N/M.



The manufacturer should be consulted when use in a corrosive environment is planned.



Alignment limits of 0.5 mm must be set in all planes. Angular displacement +/ - 1°between lock and bolt.

MAINTENANCE

Periodic visual checks should be carried out by the site manager/safety officer.

Do not lubricate lock barrel with oil or grease, use CK dry powder graphite if necessary.



The interlock must be inspected every 6 months. Safety checks should include ensuring the keys and lock bolt can only be removed in the correct safety operating conditions (see page 1).



In case of defects being detected please contact your nearest Castell Support Department for further actions. Please see Contact section for contact details.





TECHNICAL DATA

	Minimum: -40°C [-40°F] ice free for FS lock type	
Temperature rating	Maximum: 140°C [284°F] for FS lock type or 288°C [550°F] upon request	
Type of mounting	Surface mount using suitable fasteners (please refer to drawing on page 4 for more details)	
Weight	Stainless steel: 2.2 kg	
Material	Aluminium alloy/brass or stainless steel	
B10d	1,250,0000	
Operation	Suitable for 1,000,000 operations	
Retention force	3.4 KN	
Shock & vibration	In accordance with BS EN 50155 & IEC 61373	

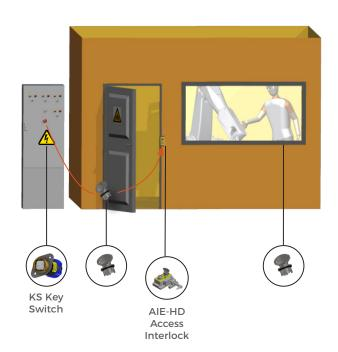
APPLICATION

A typical application of the AIE-HD dual key Access Interlock is machine guarding with full body access.

The AIE-HD is used as part of a safety system, which ensures a machine is shut down, before access to the hazardous area is allowed.

The system involves a KS key switch for the electrical supply. The removal of the isolation key from the key switch isolates the electrical supply to the machine. This key is taken to the AIE-HD and inserted into the lock. This allows the release of the personnel key and then the sidebolt, which traps the isolation key. The personnel key is then taken into the area by the operative to safeguard themselves against accidental lock in and start up.

The machine cannot be restarted until the personnel key is returned, the bolt is replaced in the AIE-HD and the isolation key is removed and taken to the KS key switch.



EC-DECLARATION

We, the manufacturers, declare that the components detailed herein and placed on the market comply with all the essential health and safety requirements applying to them.

ISO 13849-1:2015 Safety of Machinery

2006/42/EC Machinery Directive

Empowered signatory:

Kirstie Van Oerle **Business Unit Director**

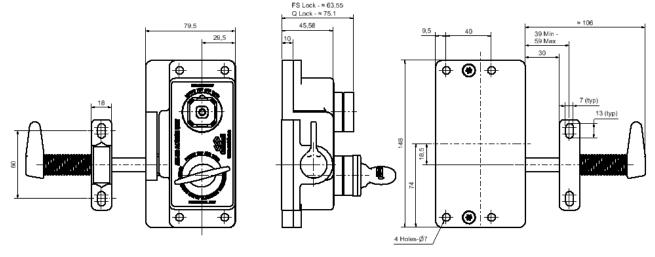




DRAWING Dimensions: in mm

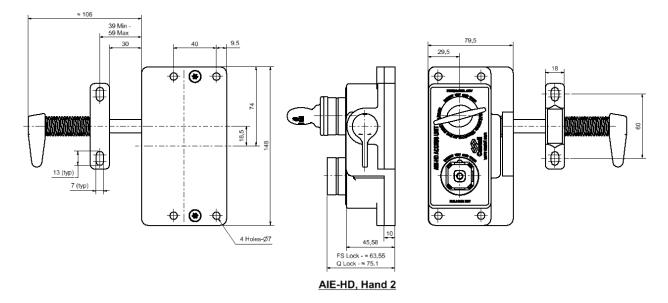
Note: For safe mounting, use security screws

AIE-HD, Hand 1



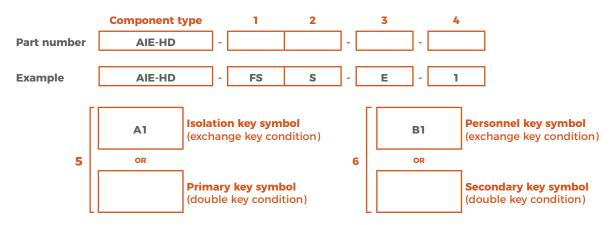
AIE-HD, Hand 1

AIE-HD, Hand 2



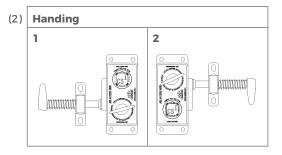


ORDER INFORMATION



1	Lock portion type	FS (1)
2	Material	S = Stainless steel
3	Key condition	E = Exchange key condition D = Double key condition
4	Handing	1 = Left hinged door ⁽²⁾ 2 = Right hinged door ⁽²⁾
5	Lock portion symbol: Isolation key symbol (for exchange key condition) Primary key symbol (for double key condition, lock next to the bolt)	FS ⁽¹⁾ up to 3 characters
6	Lock portion symbol: Personnel key symbol (for exchange key condition) Secondary key symbol (for double key condition)	FS ⁽¹⁾ up to 3 characters





Special construction available upon enquiry

CONTACT INFORMATION

Castell Safety

The Castell Building 217 Kingsbury Road London, NW9 9PQ

t: +44 (0)20 8200 1200 f: +44 (0)20 8205 0055 e: sales@castell.com

Castell Safety

Tower 185 60185 Frankfurt am Main Germany

t: +49 (0)69 50 50 47 310 f: +49 (0)69 50 50 47 450 e: vertrieb@castell.com

Kirk Key Interlock

9048 Meridian Circle NW North Canton, OH 47720 USA

t: +1 800 438 2442 f: +1 330 497 4400 e: sales@kirkkey.com

SPS China

2F, Building 63 No 421 Hongcao Road, Xuhui District Shangai PRC, 200233

t: +86 (0)21 6040 7398 f: +86 (0)21 5453 0630 e: chinasales@castell.com